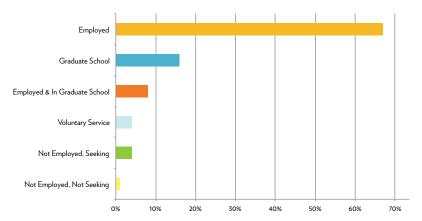
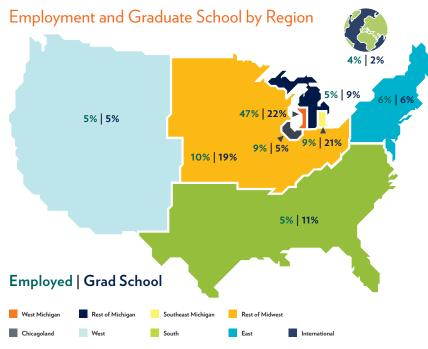


# **Graduate Survey**

Graduates are educated to think about important issues with clarity, wisdom, and a deep understanding of the Christian faith. They make an impact at organizations, companies and graduate schools around the country and abroad. This summary of the annual Graduate Survey gives a six-month snapshot of the Class of 2014.







83% satisfied or very satisfied

4%

13%

Very Satisfied

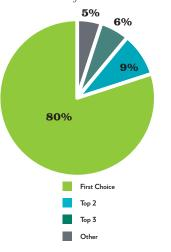
Satisfied

Neither

Dissatisfied

#### Choice of Grad School

89% in their first or second choice



# **CLASS OF 2014**

9970

In the workforce o graduate school within six months



67% Employed



16% Graduate School



8% Employed & In Graduate School



4% Voluntary Service



4% Not Employed, Seeking



1% Not Employed, Not Seeking

#### **SAMPLE EMPLOYERS**

Apple

Community Action House

Dow Chemical Company

Gentex Corporation

Gordon Food Service

Hearst Magazine

Helen DeVos Children's Hospital

Herman Miller

Kellogg's

Los Angeles Children's Hospital

LG Chem

Oak Ridge National Laboratory

San Diego Padres

Spectrum Health

Teach for America

Tobin Center for the Performing Arts

US House of Representatives

Walt Disney Company

Wedgewood Christian Services

#### **SAMPLE GRAD SCHOOLS**

American University

Baylor University

University of Chicago

Duke University

Grand Valley State University

Johns Hopkins University

University of Michigan

Michigan State University

University of Notre Dame

Purdue University

 $University\ of\ St.\ Andrews$ 

Valparaiso University
Wayne State University

Western Theological Seminary

Yale University

#### A NETWORK OF RESOURCES

\$5 million in active grants that support student research

200-plus study-abroad programs in 60 countries

Over 32,000 alumni in every state and over 80 countries

### Career Development Center

The Career Development Center assists students and alumni with all aspects of career planning, including choosing a major/career, exploring interests, developing effective searches, or applying to graduate schools. The primary mission of the office is to integrate academic and career interests in order to prepare students for lives of leadership and service in a global society.

Learn more at hope.edu/career

#### Alumni Association

The Hope College Alumni Association hosts an online career center where you can work on your resume, join and use the Career Resource Network, volunteer, find job postings, connect with social media and sign up for events.

Connect at hope.edu/alumni

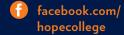
## **JobStop**

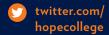
Students and alumni can browse hundreds of internships and job postings on Hope's online job board.

Start searching at jobstop.hope.edu

#### **CONNECT WITH US**







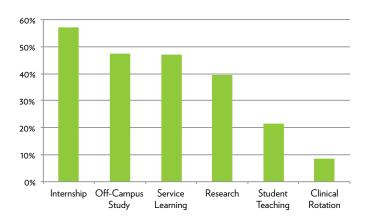
youtube.com/ hopecollege

### Experiential Learning & Networking

- Over 92% of the Class of 2014 participated in experiential learning.
- 57% of the class had at least one internship experience. 23% had more than one.
- Of the members of the class that had an internship, 65% received academic credit. 42% of internships were paid.
- 37% studied abroad and 15% had a domestic off-campus study experience.

- 79% of those employed full-time are employed in their field of study.
- The value of a Hope degree, academic major, and networking connections were cited as the top three factors contributing to employment.
- 39% of all students reported that networking connections (often with alumni) helped them secure employment.

### Experiential Learning Participation



# Top Ten Majors (by participation)

Education Certified (13%) Psychology (11%) Management (9%) Biology (8%) Communication (7%)

Exercise Science (7%) Nursing (6%) Chemistry (4%) English (4%) Social Work (4%)

# About the Graduate Survey

The Hope College Graduate Survey is administered annually by Alumni and Parent Relations, the Career Development Center and the Office of Admissions. Graduates are contacted five to six months after graduation by email, mail and telephone and asked to complete the online survey.

During October and November of 2014, 75% of the graduating Class of 2014 participated in the survey.

For departmental level data and analysis or to see survey data from previous years, please contact Herb Dershem, Director of Institutional Research, at dershem@hope.edu.



Office of Alumni and Parent Relations | PO Box 9000 | Holland, Michigan 49422-9000 616.395.7250 | hope.edu/alumni | alumni@hope.edu